Photogrammetry & Robotics Lab

RANSAC – Random Sample Consensus

Cyrill Stachniss

Notre-Dame: SIFT All Matches




[Image courtesy: Barulic] 3

1


Notre-Dame



Notre-Dame: SIFT Inliers



Fitting Example: Ground Plane From Aerial Laser Scans




RANSAC RANdom SAmple Consensus

[Fischler & Bolles 81]

7

Fitting Example: Ground Plane From Aerial Laser Scans



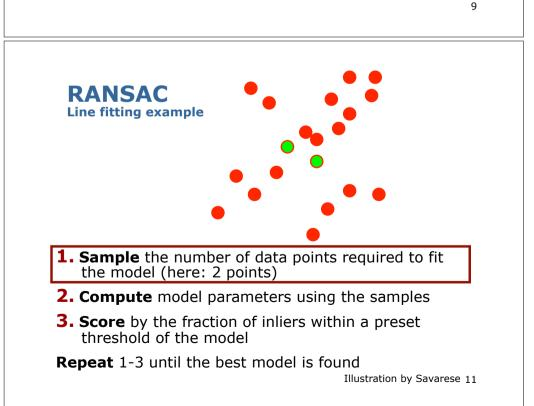
RANdom SAmple Consensus

- Trial-and-error approach
- Approach to deal with high fractions of outliers in the data
- Key idea: Find the best partition of points in inlier set and outlier and estimate the model from the inlier set
- Standard approach for fitting in the presence of outliers

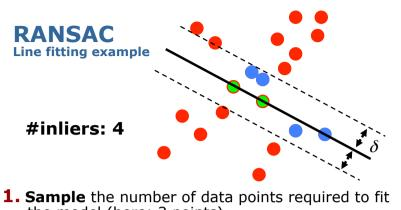
RANSAC Algorithm

- **1.Sample** the number of data points required to fit the model
- 2.Compute model parameters using the sampled data points
- **3.Score** by the fraction of inliers within a preset threshold of the model

Repeat 1-3 until the best model is found with high confidence



RANSAC **1. Sample** the number of data points required to fit the model **2. Compute** model parameters using the samples **3. Score** by the fraction of inliers within a preset threshold of the model Repeat 1-3 until the best model is found Illustration by Savarese 10 RANSAC Line fitting example **1. Sample** the number of data points required to fit the model (here: 2 points) **2. Compute** model parameters using the samples **3. Score** by the fraction of inliers within a preset threshold of the model Repeat 1-3 until the best model is found Illustration by Savarese 12



- the model (here: 2 points)
- **2. Compute** model parameters using the samples
- **3. Score** by the fraction of inliers within a preset threshold of the model

Repeat 1-3 until the best model is found

Illustration by Savarese 13

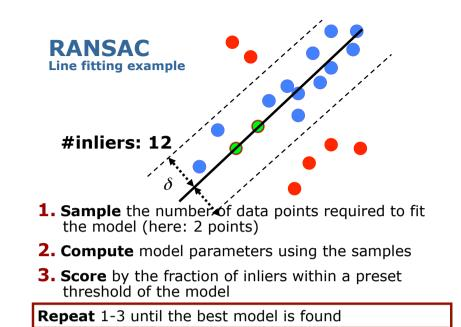




Illustration by Savarese 14

RANSAC Example: Translation



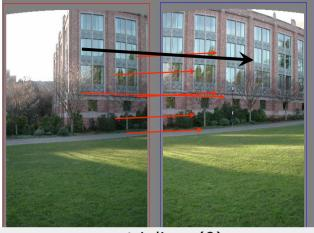
extracted features correspondences Slide courtesy: Snavely/Efros 15

RANSAC Example: Translation



Slide courtesy: Snavely/Efros 16


RANSAC Example: Translation



count inliers (0)

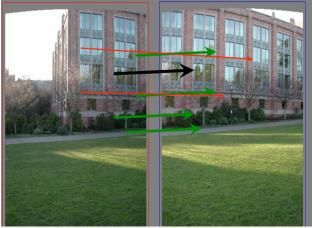
Slide courtesy: Snavely/Efros 17

RANSAC Example: Translation




select another random match Slide courtesy: Snavely/Efros 18

RANSAC Example: Translation




count inliers (4) Slide courtesy: Snavely/Efros 19

RANSAC Example: Translation



Repeat N times: select match, count inliers
Slide courtesy: Snavely/Efros 20

RANSAC Example: Translation



Return translation with the most inliers
Slide courtesy: Snavely/Efros 21

Feature-Based Alignment




22

Feature-Based Alignment




Extract features

Feature-Based Alignment



- Extract features
- Compute *putative matches*

Feature-Based Alignment



- Extract features
- Compute *putative matches*
- Loop:
 - *Hypothesize* transformation *T*
 - Verify transformation (search for other matches consistent with T)

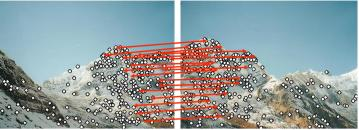
25

Feature-Based Alignment



- Extract features
- Compute putative matches
- Loop:
 - *Hypothesize* transformation *T*
 - Verify transformation (search for other matches consistent with T)


Feature-Based Alignment



- Extract features
- Compute *putative matches*
- Loop:
 - *Hypothesize* transformation *T*
 - Verify transformation (search for other matches consistent with T)


26

Notre-Dame




<section-header><image>

Notre-Dame: Keypoint Matches



Notre-Dame: After RANSAC



How Often Do We Need to Try?

How to Choose the Parameters? Number of sampled points s (minimum number needed to fit the model). Outlier ratio e (e=#outliers/#datapoints) How many trials to we need?

How to Choose the Parameters?

- Number of sampled points s (minimum number needed to fit the model)
- Outlier ratio e (e=#outliers/#datapoints)
- Number of trials T Choose T so that, with probability p, at least one random sample set is free from outliers

 $1 - p = 1 - (1 - e)^s$

p(fail **once**) = do not select only inliers

How to Choose the Parameters?

- Number of sampled points s (minimum number needed to fit the model)
- Outlier ratio e (e=#outliers/#datapoints)
- Number of trials T Choose T so that, with probability p, at least one random sample set is free from outliers

$$1 - p = (1 - (1 - e)^s)^T$$

p(fail **T times**) = select at least one outlier in all T trials

35

How to Choose the Parameters?

- Number of sampled points s (minimum number needed to fit the model)
- Outlier ratio e (e=#outliers/#datapoints)
- Number of trials T
 Choose T so that, with probability p, at least one random sample set is free from outliers

$$1 - p = (1 - (1 - e)^{s})^{T}$$

$$\bigcup_{i=1}^{s} \log(1 - p) = T \log(1 - (1 - e)^{s})$$

37

Required Number of Trials

p s	2	3	4	5	10	15	20
0,1	1	1	1	1	1	1	1
0,5	1	1	1	1	2	4	6
0,75	1	2	2	2	4	7	11
0,9	2	2	3	3	6	10	18
0,95	2	3	3	4	7	13	24
0,99	3	4	5	6	11	20	36
0,999	5	6	7	8	17	30	54
0,9999	6	8	9	11	22	40	72
0.1.0ut	lier Ratio						

How to Choose the Parameters?

- Number of sampled points s (minimum number needed to fit the model)
- Outlier ratio e (e=#outliers/#datapoints)
- Number of trials T

Choose T so that, with probability p, at least one random sample set is free from outliers

$$T = \frac{\log(1-p)}{\log(1-(1-e)^s)}$$

38

Required Number of Trials

p s	2	3	4	5	10	15	20
0,1	1	1	1	1	4	23	132
0,5	2	2	3	4	25	146	869
0,75	3	4	6	8	49	292	1737
0,9	4	6	9	13	81	484	2885
0,95	5	8	11	17	105	630	3753
0,99	7	11	17	26	161	968	5770
0,999	11	17	26	38	242	1452	8654
0,9999	14	22	34	51	322	1936	11539
0,3	Outlier Ratio						

Required Number of Trials

p s	2	3	4	5	10	15	20
0,1	1	1	2	4	108	3453	110479
0,5	3	6	11	22	710	22713	726818
0,75	5	11	22	44	1419	45426	1453635
0,9	9	18	36	73	2357	75450	2414435
0,95	11	23	47	95	3067	98163	3141252
0,99	17	35	72	146	4714	150900	4828869
0,999	25	52	108	218	7071	226350	7243303
0,9999	33	69	143	291	9427	301800	9657738
0,5 0	Outlier Ratio						

Required Number of Trials

p s	2	3	4	5	10	15	20
0,1	3	14	66	330	1028912	3,215E+09	1,01E+1
0,5	17	87	433	2166	6769016	2,115E+10	6,642E+1
0,75	34	173	866	4332	13538031	4,231E+10	1,328E+14
0,9	57	287	1438	7195	22486182	7,027E+10	2,206E+1
0,95	74	373	1871	9361	29255197	9,142E+10	2,871E+1
0,99	113	574	2876	14389	44972363	1,405E+11	4,413E+1
0,999	170	861	4314	21584	67458545	2,108E+11	6,619E+1
0,9999	226	1147	5752	28778	89944726	2,811E+11	8,825E+1
0,8	8 Outlier Ratio	<u>ר</u>					

42

Number of Sampled Points (s) Matter

- Estimation algorithms require different numbers of sampled points
- 8-point vs. 5-point algorithm (Nister)
- The small s, the better, especially with high outlier ratios

How to Choose the Parameters?

- Number of sampled points s (minimum number needed to fit the model)
- Outlier ratio e (e=#outliers/#datapoints)
- Number of trials T Choose T so that, with probability p, at least one random sample set is free from outliers
- Distance threshold δ Choose δ so that a good point with noise is likely (e.g., prob=0.95) within threshold

41

RANSAC: Pros and Cons

Pros

- Robustly deal with outliers
- Works well for 1 to roughly 10 parameters (depending on the number of outliers)
- Easy to implement and understand

Cons

- Computational time grows quickly with fraction of outliers and number of parameters needed to fit the model
- Not good for getting multiple fits

Common RANSAC Applications

- Finding point correspondences
- Estimating fundamental matrix (relating two views)
- Visual odometry
- Computing a homography (e.g., image stitching)
- Laser scan matching
- ...

Summary

- RANSAC the standard tool for model fitting with outliers
- Trial-and-error approach

"RANSAC in 30 seconds"

- Guess inliers
- Compute model given guess
- Score the model by testing the data points and model for consistency
- Repeat

45

46